

Inside this issue:

Park and Facility I
Maintenance

Park and Facility **2-4** Usage

Youth and Adult **5** Sports

Programs and 6 Classes

7

Healthy Apple Valley

Aquatics 8

Special Events 9

Volunteers 10

Vision 2020 **10**

Upcoming Events

- Movies in the Park July 13
- Overnight Pool Party July 13-14
- Concert in the Park
 July 12, 19, 26, Aug 2, 9
- Aquatic Center Send Off August 4
- Mud Fest August 25

Monthly Report of Services & Activities Park and Recreation Department

PARKS and FACILITIES DIVISIONS

MAY 2012

PARK AND FACILITY MAINTENANCE

Total Park Acreage Maintained: 196 acres

Total Facility Square Footage Maintained: 153,267 sq. ft.

	MON	THLY	YEAR-TO-DATE	
	10/11	11/12	10/11	11/12
# TREES PLANTED	0	0	0	8
# TREES REMOVED	0	0	10	17
# TREES TRIMMED	П	0	153	205
SERVICE REQUESTS COMPLETED	8	4	78	46
VANDALISM ACTS REPAIRED	ı	3	12	29
GRAFFITI ACTS REPAIRED	14	3	56	47

**NON PAID LABOR SOURCES	MON	THLY	YEAR-TO-DATE	
	10/11	11/12	10/11	11/12
WEEKEND WORKERS	424	312	3760	4880
WEEKDAY WORKERS	1176	1056	8064	11,102
VOLUNTEER WORKERS	0	0	895	249
OTHER	0	0	735	681.5
TOTAL NON PAID LABOR HOURS:	1600	1368	13,454	16,912.5

PARK AND FACILITY PROJECTS COMPLETED

New chain link fencing was installed on the outfield of Field 3 at James Woody Park. The installation was facilitated by Apple Valley Little League as part of the exchange of service program for use of the ball fields at no charge.





PARK AND FACILITY USAGE

APPLE VALLEY FARMERS MARKET LION'S PARK • EVERY FRIDAY 12 - 7 PM

PICNIC AREA USAGE - SCHEDULED		MONTHLY		YEAR-TO-DA	
	# of Uses	10/11	11/12	10/11	11/12
Corwin Park		6	8	44	35
James Woody Park		2	2	12	14
Mendel Park		2	2	Ш	8
Sycamore Rocks Park		I	0	I	1
Thunderbird Park		0	2	2	3
Virginia Park		0	0	1	2
	TOTAL	- 11	14	71	63

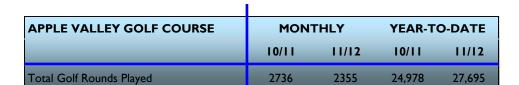
PARK/FIELD USAGE	MON.	THLY	YEAR-T	O-DATE
(Typical Use = I Hour) # of Uses	10/11	11/12	10/11	11/12
Lenny Brewster Sports Center	61	112	1258	1418
Corwin Park	30	51	311	311
James Woody Park 9 fields	249	278	2056	1970
Lions Park	28	48	240	295
Mendel Park	15	23	137	172
Norm Schmidt Park	12	25	112	150
Sycamore Rocks Park	33	48	294	318
Thunderbird Park	37	51	314	357
Virginia Park	40	48	259	346
Yucca Loma Park	19	23	151	144
TOTAL	524	707	5132	5481







PARK AND FACILITY USAGE



CIVIC CENTER PARK USAGE	MONTHLY		MONTHLY YEAR-TO-DATE		O-DATE
# of Uses	10/11 11/12		10/11	11/12	
Aquatic Center	48	146	886	1425	
Amphitheatre	0	2	12	16	
TOTAL	48	148	898	1441	

HORSEMEN'S CENTER USAGE	MONTHLY		YEAR-TO-DAT	
# of Uses	10/11	11/12	10/11	11/12
BMX	9	9	79	96
Horseshows	I	2	5	13
Picnics/Camping/Day Use	10	5	62	42
TOTAL	20	16	146	151







PARK AND FACILITY USAGE



TOWN HALL	MONTHLY		NTHLY YEAR-TO-D	
# of Uses	10/11	11/12	10/11	11/12
Recreation Center - Room # I	22	9	213	238
Recreation Center - Room # 2	21	4	231	211
Recreation Center - Room # 3	20	21	297	209
Recreation Center - Room # 4	21	21	298	212
Recreation Center - Room # 5	П	31	24	280
Full Conference Center	4	2	18	26
Conference Center - North Room	2	2	33	37
Conference Center - South Room	8	7	35	70
Development Services Conf Room I	8	15	65	160
TOTAL	117	112	1214	1443

JAMES A. WOODY COMMUNITY CENTER		MONTHLY		YEAR-TO-DATE	
	# of Uses	10/11	11/12	10/11	11/12
Auditorium		24	49	364	546
Ward Room		41	nap*	390	nap*
Arts and Crafts Room		34	25	382	328
Upstairs Meeting Room		0	0	56	0
Kitchen		3	5	86	55
Mini-Gym		18	19	316	263
Gymnasium		26	28	519	445
	TOTAL	146	126	2113	1637

^{*}Ward Room is now used by the Police Activities League as a Teen Center.

YOUTH AND ADULT SPORTS PARTICIPATION

		# of Part	cicipants	# of T	eams
		YEAR-T	O-DATE	YEAR-T	O-DATE
ADULT SPORTS		10/11	11/12	10/11	11/12
Adult Softball		524	460	40	36
Over 25/30-Basketball		119	242	14	26
	TOTAL	643	702	54	62



	# of Participants YEAR-TO-DATE		# of Teams	
YOUTH SPORTS	10/11	11/12	10/11	11/12
Youth Basketball - Summer/Winter	381	413	42	38
Hot Shots Basketball - Summer/Winter	46	39	6	4
Sports Camps	9	NO	nap	nap
Youth 3-on-3 Soccer Tournament	108	112	27	28
Boys Basketball Tournament	90	158	9	16
Youth Volleyball	36	44	4	6
TOTAL	670	766	88	92



	# of Participants YEAR-TO-DATE		# of T	
PEE WEE SPORTS	10/11	11/12	10/11	11/12
Pee Wee Basketball - Summer/Winter	37	36	4	4
Adventures in Pee Wee Sports	64	68	nap	nap
Pee Wee Soccer	89	66	10	8
Pee Wee T-Ball	87	85	10	10
TOTAL	277	255	24	22



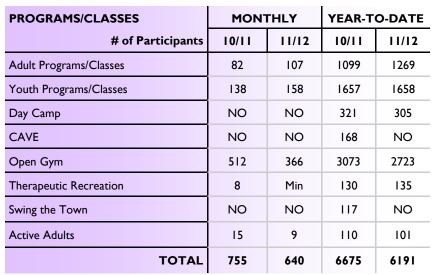
nap - Figures not applicable

min - Minimum participation not met

NO - Not offered



MOTHER'S DAY LUNCHEON







AFTER SCHOOL ACTIVITIES PROGRAM (Program is offered during AAE & AV School District School Year and is based on weekly enrollment)	MONTHLY		YEAR-TO-DATE	
	10/11	11/12	10/11	11/12
AAE - Corwin Campus	55	169	464	1304
AAE - Thunderbird Campus	55	56	469	468
Desert Knolls Elementary School*	33	NO**	349	82
Rio Vista Elementary School*	83	101	693	891
Sitting Bull Academy (K-4)*	99	111	824	908
Sitting Bull Academy (5-8)*	36	76	416	821
Vanguard Preparatory*	106	99	945	1209
TOTAL	467	612	4160	5683

^{*}AVUSD & AAE school schedules changed this year. AAE started August 1, 2011. AVUSD started August 10, 2011.

nap - Figures not applicable min - Minimum participation not met NO - Not offered

^{**}Desert Knolls closed in January 2012 due to low enrollment.



BE ACTIVE *EAT SMART* *LIVE BETTER*

The Town of Apple Valley with the help of a grant by the County of San Bernardino Department of Public Health began the Healthy Apple Valley program with a mission of improving the health and well-being of our residents through the promotion of healthy eating, education, cooking programs and physical activity.



HEALTHY APPLE VALLEY	MONTHLY		YEAR-TO-DATE	
# of Participants	10/11	11/12	10/11	11/12
Healthy Living Workshops (HEAL)	NO	NO	38	48
Kids Cooking Classes	NO	NO	NO	25
Family Nights	NO	NO	NO	61
Special Events	NO	NO	NO	167
Walking Club	NO	NO	NO	NO
Cycling Events	NO	NO	NO	16
Teen Events	NO	NO	NO	100
Bring Your Lunch from Home	NO	NO	NO	10
TOTAL	0	0	38	427

NO - Not offered



Bike For Bicycle Lanes in the High Desert - 2012 Advocacy Ride - May 7, 2012 supported by Mayor Stanton and Healthy Apple Valley


MAY 2012 Page 8

RECREATION DIVISION



AQUATICS	MONT	ΓHLY	YEAR-TO-DATE	
# of Participants	10/11	11/12	10/11	11/12
Open Rec Swim	NO	227	7433	8376
Morning Lap Swim	364	529	4755	3807
Lunchtime Lap Swim	NO	119	NO	709
Evening Lap Swim	50	54	699	1034
Swim Lessons	NO	59	976	867
Water Aerobics	85	73	853	678
Open Water Diver Course	NO	NO	8	NO
Apple Valley WAVE	54	NO*	691	191
Advanced Stroke Development	NO	18	NO	61
Lifeguard Training Course	NO	3	19	37
Special Events	NO	180	33	206
Drop-In Scuba	NO	NO	8	2
CPR Challenge	NO	8	9	13
TOTAL	553	1270	15,484	15,981

*Program cancelled Nov. 2011



Hundreds line up at Town Hall on May 19th to register for summer swim lessons. Some lined up as early as 4 am as there is a high demand for the classes that often fill to capacity.



SPECIAL EVENTS PARTICIPATION/ PROGRAM HIGHLIGHTS

YEAR-TO-DATE **SPECIAL EVENTS** 11/12 # of Participants 10/11 Firecracker Run 188 217 Movie Night in the Park 325 505 190 260 Mud Fest Horsemen's Center Campfire 25 min Reverse Triathlon 321 340 Fall Festival 2,000 nav Tour de Apple Valley 114 Kiddie Carnival 380 400 Haunted House 500 265 Freedom Festival 12.000 8.000* Concerts in the Park 9,600 nav Concerts in the Courtyard nav 1600 1500 Rockin' Flea Market nav Equine Festival of Apple Valley 2000 Community Clean-Up Day 1.000 nav Turkey Run 140 243 Holiday Craft Fair 1.000 nav Apple Valley's Most Talented Kid 150 104 Rent-a-Santa 14 17 Pictures with Santa NO Santa in the Park 100 90 Cocoa & Carols with Santa NO 15 800 Winter Wonderland nav Teen Art Festival 229 275 Youth Track Meet 430 460 Bunny Run 245 275 1.000 1.500 Eggstravaganza 282 NO Health Fair & Expo TOTAL 16,519 32.585

Water Festival 2012





HIGHLIGHTS

Water Festival 2012 was held at the Civic Center Park Aquatic Center on May 26th. Despite the cooler temperatures, 180 participants enjoyed games, water slides, bounce houses and more.

nav - Figures not available

min - Minimum participation not met

NO - Not offered

*Attendance is lower due to inclement weather.



VISION 2020



Goal #5 - Ample Parkland and Diverse Recreational Opportunities

Objective - Expand and enhance the Town's network of parkland and recreational opportunities.

Strategies

- Expand youth, senior and equestrian recreation programs.
- Identify secure funding sources.
- Develop partnerships.
- Develop Apple Valley Country Club as a self-sustaining facility.
- Update the Town's Park and Recreation Master Plan.

	# of Volunteers MONTHLY		# of Volunteers		# of Hours	
			YEAR-TO-DATE		YEAR-TO-DATE	
	10/11	11/12	10/11	11/12	10/11	11/12
Volunteens/Volunteers	21	19	254	247	2157	2377
Coaches	10	16	260	241	1210	1148
TOTAL	31	35	514	488	3367	3525



