MONTHLY REPORT OF SERVICES AND ACTIVITIES

Par

& Rec Stats

Upcoming Events

OCTOBER 20





this issue

- Park and Facility Maintenance P.1
 - Park and Facility Usage P.2
 - Sports P.4
 - Classes and Programs P.5
 - Healthy Apple Valley P.6
 - Aquatics P.7
 - Special Events P.8
 - Volunteers P.9
 - Vision 2020 P.9

Park and Facility Maintenance

Total park acreage maintained: 196 acres • Total facility square footage maintained: 153,267 sq ft

	Monthly		Year-to-Date	
	2011-2012	2012-2013	2011-2012	2012-2013
# of trees PLANTED	0	0	0	0
# of trees REMOVED	0	0	0	0
# of trees TRIMMED	30	21	30	46
Service requests completed	8	6	16	12
Vandalism incidents repaired	6	0	7	3
Graffiti incidents repaired	10	3	17	5

	Monthly		Year-to-Date	
Non Paid Labor Sources	2011-2012	2012-2013	2011-2012	2012-2013
Weekend Workers	520	352	976	720
Weekday Workers	1392	952	2384	1848
Volunteer Workers	8	0	8	0
Other	36.5	88	36.5	144
TOTAL non paid labor hours	1956.5	1392	3404.5	2712

Park & Facility Projects Completed


Prepped Horsemen's Center for the Mud Fest and Rockin' the

Desert Mud Run events.

.



OCTOBER 26 & 27



OCTOBER 27



Town of Apple Valley Park & Recreation Department 14955 Dale Evans Parkway, Apple Valley CA 92307 (769) 240-73080 or www.AVRecreation.org

Park and Facility Usage

AUGUST 2012



Corwin Park



James Woody Park



Horsemen's Center



Civic Center Park



Picnic Area Usage (scheduled)		Mon	thly	Year-to-Date	
	# of uses	2011-2012	2012-2013	2011-2012	2012-2013
Corwin Park		5	4	10	8
James Woody Park		2	1	5	1
Mendel Park		1	0	1	0
Sycamore Rocks Park		0	0	0	0
Thunderbird Park		0	0	0	0
Virginia Park		0	0	0	0
	TOTAL	8	5	16	9

Park/Field Usage	Monthly		Year-to-Date	
(Typical use = 1 hour) # of uses	2011-2012	2012-2013	2011-2012	2012-2013
Lenny Brewster Sports Center	201	209	335	355
Corwin Park	49	46	53	78
James Woody Park	98	73	166	241
Lions Park	33	33	49	70
Mendel Park	20	19	31	41
Norm Schmidt Park	24	24	24	40
Sycamore Rocks Park	50	0	53	29
Thunderbird Park	54	0	61	29
Virginia Park	54	0	60	30
Yucca Loma Park	23	0	23	14
TOTAL	606	404	855	927

Horsemen's Center Usage		Monthly		Year-to-Date	
	# of uses	2011-2012	2012-2013	2011-2012	2012-2013
BMX		12	9	20	18
Horseshows		1	1	1	1
Picnics/Day use		3	5	8	15
	TOTAL	16	15	29	34

Civic Center Park Usage		Monthly		Year-to-Date	
	# of uses	2011-2012	2012-2013	2011-2012	2012-2013
Aquatic Center		169	173	369	364
Amphitheatre		4	2	9	5
	TOTAL	173	175	378	369

Park and Facility Usage



 Apple Valley Golf Course
 Monthly
 Year-to-Date

 2011-2012
 2012-2013
 2011-2012
 2012-2013

 Total Golf Rounds Played
 3193
 2326
 6072
 2326

CONFERENCE


Town Hall	Monthly		Year-to-Date	
# of uses	2011-2012	2012-2013	2011-2012	2012-2013
Recreation Center - Room 1	16	11	43	32
Recreation Center - Room 2	15	6	42	27
Recreation Center - Room 3	19	7	41	26
Recreation Center - Room 4	19	7	41	26
Recreation Center - Room 5	22	30	39	43
Full Conference Center	0	4	2	7
Conference Center - North Room	4	4	12	23
Conference Center - South Room	5	7	12	24
Development Services Conf Room 1	17	16	32	25
TOTAL	117	92	264	233

James A. Woody		Monthly		Year-to-Date	
Community Center	# of uses	2011-2012	2012-2013	2011-2012	2012-2013
Auditorium		50	63	81	111
Arts and Crafts Room		27	34	66	66
Upstairs Meeting Room		0	0	0	0
Kitchen		3	5	6	21
Mini-Gym		26	19	47	40
Gymnasium		38	45	83	91
	TOTAL	144	166	283	329

Highlights

Construction began this month on the Civic Center Dog Park. All of the concrete work and installation of drinking fountains, doggie waste stations and benches were completed in-house by the Grounds Services staff. The chain link fencing installation was completed by All American Fence.





Highlights

Sports Participation







Pee Wee Sports	# of Part	icipants	# of Teams	
	Monthly		Year-to-Date	
	2011-2012	2012-2013	2011-2012	2012-2013
Pee Wee Basketball - Summer/Winter	NO*	NO*	NO*	NO*
Adventures in Pee Wee Sports	22	30	nap	nap
Pee Wee Soccer	NO	NO	NO	NO
Pee Wee T-Ball	NO	NO	NO	NO
TOTAL	22	30	0	0

Youth Sports	# of Participants		# of Teams	
	Monthly		Year-to-Date	
	2011-2012	2012-2013	2011-2012	2012-2013
Youth Basketball - Summer/Winter	NO*	NO*	NO*	NO*
Hot Shots Basketball	NO*	NO*	NO*	NO*
TOTAL	0	0	0	0



Adult Sports		# of Participants		# of Teams	
		Monthly		Year-to-Date	
		2011-2012	2012-2013	2011-2012	2012-2013
Adult Softball		NO*	NO*	NO*	NO*
Over 25/30 Basketball		70	NO*	8	NO*
	TOTAL	70	0	8	0

*Program/League started in the month of June and continued to be offered through July. Attendance figures were included in the June report.

asses and Programs Participation





AUGUST 2012

Classes/Programs	Мо	Monthly		Year-to-Date	
# of us	es 2011-2012	2012-2013	2011-2012	2012-2013	
Adult Programs/Classes	115	111	238	239	
Youth Programs/Classes	150	137	292	371	
Day Camp	29	NO	249	223	
Open Gym	321	482	572	843	
Therapeutic Recreation	15	0	36	11	
Active Adults	NO	3	NO	11	
тоти	AL 821	733	1358	1698	



After School Activities Program (Offered during AAE & AVUSD school year. Based on weekly enrollment)	Monthly		Year-to-Date		
	2011-2012	2012-2013	2011-2012	2012-2013	
AAE - Corwin Campus	136	147	136	147	
AAE - Thunderbird Campus	63	53	63	53	
Desert Knolls Elementary School	21	NO	21	NO	
Rio Vista Elementary School	88	144	88	144	
Sitting Bull Academy (K-4)	78	75	78	75	
Sitting Bull Academy (5-8)	89	53	89	53	
Vanguard Preparatory	136	121	136	121	
TOTAL	611	593	611	593	

Highlights

The Academic Tots class with Miss Olivia started this month with the Tater Tots Pre-K class filling to capacity. Miss Olivia has been teaching with the Recreation Department for over 20 years. Her Pre-K classes are popular in the community as they prepare students for kindergarten through letter recognition, phonics and math concepts.







Healthy Apple Valley



Eat Smart Be Active Better Apple Valley

Live

The Town of Apple Valley has a Healthy Apple Valley Coalition consisting of representatives from public and private entities and businesses as well as residents within the community. This coalition supports the Healthy Apple Valley mission of improving the health and well-being of our residents through the promotion of healthy eating, education, cooking programs and physical activity.

Healthy Apple Valley	Monthly		Year-to-Date	
# Participants	2011-2012	2012-2013	2011-2012	2012-2013
Healthy Living Workshops (HEAL)	NO	NO	NO	NO
Kids Cooking Classes	8	NO	17	12
Family Nights	15	20	53	32
Special Events	NO	NO	NO	NO
Walking Club	NO	NO	NO	NO
Cycling Events	NO	NO	8	NO
Teen Events	NO	NO	100	NO
TOTAL	23	20	178	44



EAT SMART

BE ACTIVE



LIVE BETTER



Aquatics Participation



AUGUST 2012



Program Highlights

Open Recreation Swim



Guard Start



Swim Lessons

The Advanced Stroke swim program is designed

Aquatics	Monthly		Year-to-Date		
# of uses	2011-2012	2012-2013	2011-2012	2012-2013	
Open Recreation Swim	1724	1962	7734	6376	
Morning Lap Swim	492	591	940	1377	
Lunchtime Lap Swim	NO	NO	NO	NO	
Evening Lap Swim	191	85	377	184	
Swim Lessons	194	254	808	871	
Water Aerobics	104	152	228	292	
Open Water Diver Course	NO	NO	NO	NO	
Apple Valley WAVE	53	NO	103	NO	
Advanced Stroke Development	NO	28	NO	55	
Special Events	4	250	11	406	
Drop-In Scuba	2	NO	2	NO	
TOTAL	2764	3322	10,203	9561	



nap - Figures not applicable min - Minimum participation not met NO - Not offered

Program Highlights

187 middle and high school students participated in the 2012 Mud Fest held on August 25 at Horsemen's Center. Events included Mud Volleyball, Mud Tug-o-War, Bobbing for Pigs, Mud Obstacle Course and Mud Mountain.

The Rockin' the Desert Mud Run was also held at Horsemen's Center and drew in a crowd of over 2,000 people.









Special Events	Year-to-Date			
	# Participants	2011-2012	2012-2013	
Firecracker Run		217	215	
Freedom Festival		8,000*	11,000	
Movie Night in the Par	k	380	280	
Mud Fest		260	187	
Concerts in the Park		9,600*	6,000*	
Rockin' Flea Market		700	800	
	TOTAL	19,157	18,482	

*Only 7 concerts in 2012 as opposed to 10 concerts in 2011.

nap - Figures not applicable min - Minimum participation not met NO - Not offered

Volunteers








A few Teen Zone members assisted the United Way Desert Communities by stuffing over 131 back packs with school supplies this month.

	# of Volunteers Monthly		# of Volunteers Year-to-Date		# of Hours	
TEEN ZOUT TEN LIN TON ZONE					Year-to-Date	
	2011-2012	2012-2013	2011-2012	2012-2013	2011-2012	2012-2013
Volunteens/Volunteers	33	28	65	65	1015	714
Coaches	28	0	56	28	228	184
TOTAL	61	28	121	93	1243	898

APPLE VALLEY



VISION 2020 Strategic Plan

MAY 2009

AMPLE PARKLAND AND DIVERSE RECREATIONAL OPPORTUNITIES

Objective: Expand and enhance the Town's network of parkland and recreational opportunities

Strategies

GOAL 5

- 5.1 Expand youth, senior and equestrian recreation programs
- 5.2 Identify secure funding sources for park and recreation facilities and programs.
- 5.3 Partner with other public and private organizations to provide park and recreation facilities and programs.
- 5.4 Develop Apple Valley Country Club as a self-sustaining facility.
- 5.5 Update the Town's Park and Recreation Master Plan.

