MONTHLY
REPORT
OF SERVICES
AND ACTIVITIES

# Park & Rec Stats

SEPTEMBER 2012

### Upcoming Events

#### **NOVEMBER 17**



#### **NOVEMBER 30**

The Town of Apple Valley Presents

#### Apple Valley's Most Talented Kid

November 30, 2012
6 = 9 pm
James Woody Community Center





#### this issue

Park and Facility Maintenance P.1

Park and Facility Usage P.2

Sports P.4

Classes and Programs P.5

Healthy Apple Valley P.6

Aquatics P.7

Special Events P.8

poolal Evolito I lo

Volunteers P.9

Vision 2020 P.9

#### Park and Facility Maintenance

Total park acreage maintained: 196 acres 

Total facility square footage maintained: 153,267 sq ft

	Monthly		Year-to-Date	
	2011-2012	2012-2013	2011-2012	2012-2013
# of trees PLANTED	0	0	0	0
# of trees REMOVED	6	0	6	0
# of trees TRIMMED	25	0	55	46
Service requests completed	6	3	22	15
Vandalism incidents repaired	4	2	11	5
Graffiti incidents repaired	7	0	24	5

Non Paid Labor Sources	Monthly		Year-to-Date	
	2011-2012	2012-2013	2011-2012	2012-2013
Weekend Workers	360	336	1336	1056
Weekday Workers	1136	1112	3520	2960
Volunteer Workers	0	64	8	64
Other	0	0	36.5	144
TOTAL non paid labor hours	1496	1512	4900.5	4224

#### Park & Facility Projects Completed

- Prepped Civic Center Park for the Paws N' Claws Pet Fair.
- Finished construction and prepped the Civic Center Dog Park for its grand opening and "leash" cutting ceremony.



### Park and Facility Usage

2

SEPTEMBER 2012

#### Corwin Park



#### James Woody Park



#### Horsemen's Center



#### Civic Center Park



Picnic Area Usage		Monthly		Year-to-Date	
(scheduled)	# of uses	2011-2012	2012-2013	2011-2012	2012-2013
Corwin Park		3	6	13	14
James Woody Park		2	1	7	2
Mendel Park		1	1	2	1
Sycamore Rocks Park		0	0	0	0
Thunderbird Park		1	1	1	1
Virginia Park		0	2	0	2
	TOTAL	7	11	23	20

Park/Field Usage	Mon	Monthly		o-Date
(Typical use = 1 hour) # of uses	2011-2012	2012-2013	2011-2012	2012-2013
Lenny Brewster Sports Center	202	231	537	586
Corwin Park	48	39	101	117
James Woody Park	241	240	407	481
Lions Park	33	30	82	100
Mendel Park	22	20	53	61
Norm Schmidt Park	26	20	50	60
Sycamore Rocks Park	47	24	100	53
Thunderbird Park	52	27	113	56
Virginia Park	50	30	110	60
Yucca Loma Park	23	10	46	24
TOTAL	744	671	1599	1598

Horsemen's Center Usage	Monthly		Year-to-Date	
# of uses	2011-2012	2012-2013	2011-2012	2012-2013
ВМХ	9	8	29	26
Horseshows	2	1	3	2
Picnics/Camping/Day use	8	12	16	27
TOTAL	19	21	48	55

Civic Center Park Usage		Monthly		Year-to-Date	
	# of uses	2011-2012	2012-2013	2011-2012	2012-2013
Aquatic Center		136	131	505	495
Amphitheatre		2	1	11	6
	TOTAL	138	132	516	501



### Park and Facility Usage

SEPTEMBER 2012

Apple Valley Golf Course	Monthly		Year-to-Date	
	2011-2012	2012-2013	2011-2012	2012-2013
Total Golf Rounds Played	3011	2331	9083	6780

Town Hall	Monthly		Year-to-Date	
# of uses	2011-2012	2012-2013	2011-2012	2012-2013
Recreation Center - Room 1	24	4	67	36
Recreation Center - Room 2	22	10	64	37
Recreation Center - Room 3	19	29	60	55
Recreation Center - Room 4	19	29	60	55
Recreation Center - Room 5	40	38	79	81
Full Conference Center	2	2	4	9
Conference Center - North Room	0	0	12	23
Conference Center - South Room	4	5	16	29
Development Services Conf Room 1	17	19	49	44
TOTAL	147	136	411	369

James A. Woody		Monthly		Year-to-Date	
Community Center	# of uses	2011-2012	2012-2013	2011-2012	2012-2013
Auditorium		57	49	138	160
Arts and Crafts Room		33	27	99	93
Upstairs Meeting Room		0	0	0	0
Kitchen		7	10	13	31
Mini-Gym		23	18	70	58
Gymnasium		35	48	118	139
	TOTAL	155	152	438	481

#### Highlights

Work on the Civic Center
Dog Park was completed
by Parks staff just in time
for the grand opening at the
7th Annual Paws N' Claws
Pet Fair on September 8th.
Actor Patrick Kilpatrick
joined the Town Council
and other community and
county leaders for the
"leash" cutting ceremony to
unveil the High Desert's
first dog park.





#### Highlights

110 kids ages 7 - 14
participated in the
Youth 3-on-3 Soccer
Tournament on September
1st. The tournament was
held at the former Apple
Valley Middle School and
had 225 spectators.



#### **Sports Participation**

4

SEPTEMBER 2012



Pee Wee Sports	# of Participants		# of Teams	
	Monthly		Year-t	o-Date
	2011-2012	2012-2013	2011-2012	2012-2013
Pee Wee Basketball - Summer/Winter	NO*	NO*	NO*	NO*
Adventures in Pee Wee Sports	32	38	nap	nap
Pee Wee Soccer	66	60	8	8
Pee Wee T-Ball	NO	NO	NO	NO
TOTAL	98	98	8	8



Youth Sports	# of Participants		# of Teams	
	Monthly		Year-to-Date	
	2011-2012	2012-2013	2011-2012	2012-2013
Youth Basketball - Summer/Winter	NO*	NO*	NO*	NO*
Hot Shots Basketball	NO*	NO*	NO*	NO*
Youth 3-on-3 Soccer Tournament	112	110	28	23
TOTAL	112	110	28	23



Adult Sports		# of Participants		# of Teams	
		Monthly		Year-t	o-Date
		2011-2012	2012-2013	2011-2012	2012-2013
Adult Softball		242	125	18	10
Over 25/30 Basketball		70	NO*	8	NO*
	TOTAL	312	125	26	10

<sup>\*</sup>Program/League started in the month of June and continued to be offered through July.

Attendance figures were included in the June report.



SEPTEMBER 2012

Classes/Programs	-	Monthly		Year-to-Date		
#	of uses	2011-2012	2012-2013	2011-2012	2012-2013	
Adult Programs/Classes		164	134	402	373	
Youth Programs/Classes		187	174	479	545	
Day Camp		NO	NO	249	223	
Open Gym		195	299	767	1142	
Therapeutic Recreation		17	8	53	19	
Active Adults		10	nav	10	11	
	TOTAL	573	615	1960	2313	



After School Activities Program (Offered during AAE & AVUSD school	Monthly		Year-to-Date		
year. Based on weekly enrollment)	2011-2012	2012-2013	2011-2012	2012-2013	
AAE - Corwin Campus	99	146	235	293	
AAE - Thunderbird Campus	41	63	104	116	
Desert Knolls Elementary School	19	NO	40	NO	
Rio Vista Elementary School	110	148	198	292	
Sitting Bull Academy (K-4)	97	98	175	173	
Sitting Bull Academy (5-8)	106	77	195	130	
Vanguard Preparatory	151	142	287	263	
TOTAL	623	674	1234	1267	


nap - Figures not applicable min - Minimum participation not met NO - Not offered

#### Highlights

session started this month with new classes such as the Little Scientist program. science topics along with



The Fall 2012 recreation brochure was unveiled online as a new digital, interactive flip book (left). Features include an interactive table of contents, links to all www.AVRecreation.org and



#### **BE ACTIVE**



#### EAT SMART



#### LIVE BETTER





#### Healthy Apple Valley


SEPTEMBER 2012

The Town of Apple Valley has a Healthy Apple Valley Coalition consisting of representatives from public and private entities and businesses as well as residents within the community. This coalition supports the Healthy Apple Valley mission of improving the health and well-being of our residents through the promotion of healthy eating, education, cooking programs and physical activity.

Healthy Apple Valley	Monthly		Year-to-Date		
# Participants	2011-2012	2012-2013	2011-2012	2012-2013	
Healthy Living Workshops (HEAL)	NO	NO	NO	NO	
Kids Cooking Classes	NO	Min	17	12	
Family Nights	8	NO	61	32	
Special Events	NO	NO	NO	NO	
Walking Club	NO	NO	NO	NO	
Cycling Events	NO	NO	8	NO	
Teen Events	NO	NO	100	NO	
TOTAL	8	0	186	44	

#### **Upcoming**

Healthy Apple Valley programs





nap - Figures not applicable min - Minimum participation not met NO - Not offered

#### Program Highlights



Open Recreation Swim



**Guard Start** 



Swim Lessons

Two 60' x 20' shade structures (left) were installed at the Civic Center Park Aquatic Center this month. These much needed structures will substantially improve the experience for all Aquatic Center patrons.

## Aquatics Participation



Aquatics	Monthly		Year-to-Date		
# of uses	2011-2012	2012-2013	2011-2012	2012-2013	
Open Recreation Swim	415	35*	8149	6411	
Morning Lap Swim	453	580	1393	1957	
Lunchtime Lap Swim	NO	NO	NO	NO	
Evening Lap Swim	120	51	497	235	
Swim Lessons	NO	NO	808	871	
Water Aerobics	104	140	332	432	
Open Water Diver Course	NO	NO	NO	NO	
Apple Valley WAVE	41	NO	144	NO	
Advanced Stroke Development	NO	26	NO	81	
Special Events	NO	NO	11	406	
Drop-In Scuba	NO	NO	2	NO	
TOTAL	1133	832	11,336	10,393	

<sup>\*</sup>Open Recreation Swim was cancelled effective September 12th due to low attendance.









nap - Figures not applicable min - Minimum participation not met NO - Not offered

#### Program Highlights

held at Civic Center Park on Saturday, September 22nd. The event consisted of a reverse triathlon, 5K kid's mini triathlon and









SEPTEMBER 2012



Special Events	Year-to-Date			
# Participants	2011-2012	2012-2013		
Firecracker Run	217	215		
Freedom Festival	8,000*	11,000		
Movie Night in the Park	380	280		
Mud Fest	260	187		
Concerts in the Park	9,600*	6,000*		
Concerts in the Courtyard	800	750		
Rockin' Flea Market	700	800		
Reverse Triathlon	340	450		
Fall Festival	2,000	NO		
TOTAL	22,297	19,682		



\*Only 7 concerts in 2012 as opposed to 10 concerts in 2011.

#### Volunteers






SEPTEMBER 2012

	The same of the sa	Control of the last of the las				
	# of Volunteers		# of Volunteers		# of Hours	
	Monthly		Year-to-Date		Year-to-Date	
	2011-2012	2012-2013	2011-2012	2012-2013	2011-2012	2012-2013
Volunteens/Volunteers	26	21	91	86	1194	850
Coaches	8	8	64	36	256	192
TOTAL	34	29	155	122	1450	1042

## APPLE VALLEY



Last April, the Town Council and staff participated in a workshop with Flint Strategies to review our progress on Vision 2020 ad revisit the goals of the document in light of the current economic climate. The Town Council approved the revisions to Vision 2020 on September 25, 2012.

Below are the revisions to Goal #5 Ample Parkland and Diverse Recreational Opportunities. Changes were made to section 5.1 to signify that the goal is to "maintain" current facilities and programs instead of the previous goal of expanding. Section 5.5 was removed because the Master Plan Update is nearing completion.

GOAL #5 AMPLE PARKLAND AND DIVERSE RECREATIONAL OPPORTUNITIES<sup>8</sup>

Objectives: Maintain the Town's network of parkland and recreational opportunities.

- 5.1 Maintain youth, senior and equestrian recreation programs.<sup>9</sup>
- 5.2 Identify and secure funding sources for parks and recreation facilities and programs.
- Partner with other public and private organizations to provide park and recreation facilities and programs.
- 5.4 Develop Apple Valley County Club as a self-sustaining facility.