

Inside this issue:

Park and Facility I
Maintenance

Park and Facility 2-3 Usage

Youth and Adult 4
Sports

Programs and 5 Classes

Aquatics 6

Special Events

7

Volunteers 8

Vision 2020 8
Update

Upcoming Events

- Swing the Town
 August 12th
- Sunset Concert Series
 August 13th
- Rockin' Flea Market
 August 15th
- Mud Fest August 22nd
- Fall FestivalSeptember 12th
- Teen Expo & Art Fest
 September 19th

Monthly Report of Services & Activities Park and Recreation Department

PARKS and FACILITIES DIVISIONS

JUNE 2009

PARK AND FACILITY MAINTENANCE

Total Park Acreage Maintained: 198 acres

Total Facility Square Footage Maintained: 86,267 sq. ft.

	MONTHLY		YEAR-T	O-DATE
	07/08	08/09	07/08	08/09
# TREES PLANTED	3	0	22	9
# TREES REMOVED	6	0	63	126
# TREES TRIMMED	30	20	266	148
SERVICE REQUESTS COMPLETED	9	5	62	51
VANDALISM ACTS REPAIRED	0	2	22	26
GRAFFITI ACTS REPAIRED	0	ı	19	13

	MON	THLY	YEAR-TO-DATE	
**NON PAID LABOR SOURCES	07/08	08/09	07/08	08/09
WEEKEND WORKERS	464	576	6795	6736
WEEKDAY WORKERS	1104	1344	10,119	12,680
VOLUNTEER WORKERS	0	62	40	539
OTHER	24	0	706	666
TOTAL NON PAID LABOR HOURS:	1592	1982	17,660	20,621

PARK AND FACILITY PROJECTS COMPLETED

- Prepped Civic Center Park and Amphitheater for two Sunset Concert Series
- Resurfaced the hardwood floor of the Auditorium and stage at the James Woody Community Center.
- Completed the deep-tine aerating of Brewster Park.



James Woody Community Center
Auditorium



PARK AND FACILITY USAGE



CIVIC CENTER PARK USAGE	MON	MONTHLY		YEAR-TO-DATE	
# of Uses	07/08	08/09	07/08	08/09	
Aquatic Center	168	219	1140	1587	
Amphitheatre	4	4	14	76	



PICNIC AREA USAGE - SCHEDULED	MONTHLY		YEAR-TO-DATE	
# of Uses	07/08	08/09	07/08	08/09
Corwin Park	4	8	39	39
James Woody Park	4	2	5	8
Mendel Park	0	I	5	6
Sycamore Rocks Park	0	0	0	0
Thunderbird Park	I	2	2	2
Virginia Park	0	0	1	- 1

The Civic Center Park Aquatic Center was busy this month with 12 private pool party reservations. The pool is available to rent for private events including birthdays, graduations, end of the year school parties and other special occasions.

PARK/FIELD USAGE	MONTHLY		YEAR-TO-DATE	
(Typical Use = I Hour) # of Uses	07/08	08/09	07/08	08/09
Lenny Brewster Sports Center	93	79	1318	1635
Corwin Park	4	3	184	261
James Woody Park 9 fields	94	155	1624	1958
Lions Park	2	4	129	181
Mendel Park	0	3	83	129
Mountain Vista Park	0	0	17	18
Norm Schmidt Park	0	I	19	63
Sycamore Rocks Park	32	3	162	196
Thunderbird Park	3	4	149	236
Virginia Park	4	4	116	221
Yucca Loma Park	5	2	95	134



nap - Figures not applicable

min - Minimum participation not met

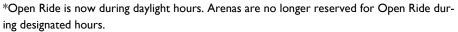


PARK AND FACILITY USAGE



APPLE VALLEY COUNTRY CLUB	MONTHLY		YEAR-TO-DATE	
	07/08	08/09	07/08	08/09
Total Golf Rounds Played	NO	2486	NO	13,047

HORSEMEN'S CENTER USAGE	MONTHLY		YEAR-TO-DATE	
# of Uses	07/08	08/09	07/08	08/09
BMX	9	9	106	108
Horseshows	0	2	11	21
Picnics/Camping/Open Ride	6*	28	188	64







TOWN HALL RECREATION CENTER		MON.	THLY	YEAR-T	O-DATE
	# of Uses	07/08	08/09	07/08	08/09
Room # I		23	18	264	237
Room # 2		20	10	293	241
Room # 3		26	35	438	433
Room # 4		26	35	440	433
Room # 5		ı	2	100	21

JAMES A. WOODY COMMUNITY CENTER	٨	MONTHLY		YEAR-TO-DATE	
# of L	Jses 07/0	08/0	9 07/08	08/09	
Auditorium	67	40	552	531	
Ward Room	42	43	446	475	
Arts and Crafts Room	41	45	405	426	
Upstairs Meeting Room	12	. 12	73	69	
Kitchen	5	5	75	39	
Mini-Gym	44	42	405	404	
Gymnasium	41	43	563	498	



nap - Figures not applicable

min - Minimum participation not met

YOUTH AND ADULT SPORTS PARTICIPATION

	# of Participants		# of Teams	
	YEAR-TO-DATE		YEAR-T	O-DATE
ADULT SPORTS	07/08	08/09	07/08	08/09
Adult Softball	525	690	34	45
Over 25/30-Basketball	40	135	4	16
Co-Ed Volleyball	min	NO	min	NO
7-on-7 Men's Soccer	40	min	4	min
3-on-3 B-ball Tourn.	min	16	min	4
Adult Kickball	min 255		min	19
TOTAL	605	1096	42	84











YO	UT	Ή	SP	O	R	TS
----	----	---	----	---	---	----

Youth Basketball - Summer/Winter
Hot Shots Basketball - Summer/Winter
Sports Camps
3-on-3 Soccer Tournament
Boys Basketball Tournament
Father/Son Basketball Tournament

	# of Part	icipants	# of Teams		
	YEAR-TO	D-DATE	YEAR-TO-DATE		
	07/08	08/09	07/08	08/09	
nter	524	513	57	56	
/Winter	108	84	12	10	
	15	14	nap	nap	
	NO	45	МО	12	
	NO	80	NO	8	
ent	28	20	nap	nap	
TOTAL	675	756	69	86	

	# of Participants YEAR-TO-DATE		# of Teams YEAR-TO-DATE	
PEE WEE SPORTS	07/08	08/09	07/08	08/09
Pee Wee Basketball - Summer/Winter	71	65	8	8
Adventures in Pee Wee Sports	43	76	nap	nap
Pee Wee Soccer	80	67	10	8
Pee Wee T-Ball	105	111	12	12
TOTAL	299	319	30	28

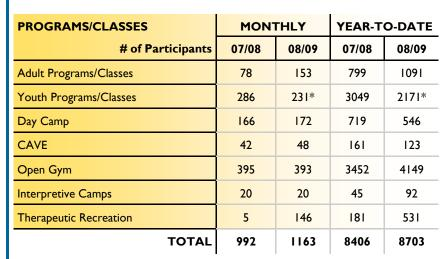
The 2nd Annual Father/Son Basketball Tournament was held on June 14th with 20 participants. Fathers and sons competed in a 2-on-2 tournament with awards given to the top three teams in each division.

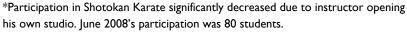


nap - Figures not applicable

min - Minimum participation not met











AFTER SCHOOL ACTIVITIES PROGRAM (Program is offered during AV School District School Year and is based on weekly enrollment)	MONTHLY		YEAR-TO-DATE		
	07/08	08/09	07/08	08/09	
AAE - Mojave River Campus	10	9	217	213	
AAE - Thunderbird Campus	10	14	270	320	
Desert Knolls School	22	12	828	473	
Mojave Mesa School	2	NO	127	NO	
Rancho Verde School	8	NO	280	NO	
Sandia School	8	NO	269	NO	
Sitting Bull Elementary School	53	53	1669	1541	
Sitting Bull Middle School	16	10	657	587	
Vanguard Prep	51	72	1927	1677	
TOTAL	180	170	6244	4811	

nap - Figures not applicable

min - Minimum participation not met

RECREATION DIVISION JUNE 2009 Page 6



AQUATICS	MONTHLY		YEAR-TO-DATE	
# of Participants	07/08	08/09	07/08	08/09
Civic Center Pool - Open Rec Swim	2823	2725	8080	9308
Civic Center Pool - Morning Lap Swim	767	561	6604	7130
Civic Center Pool - Evening Lap Swim	236	358	1942	3237
Civic Center Pool - Swim Lessons	482	433	1034	1397
Civic Center Pool - Water Aerobics	163	148	1037	1258
Civic Center Pool - Discover Scuba	NO	NO	11	NO
Civic Center Pool - Open Water Diver Course	NO	5	16	12
Civic Center Pool - Lifeguard Training Course	NO	NO	23	18
Civic Center Pool - Guard Start	26	18	40	18
Civic Center Pool - Competitive Stroke Tech.	NO	NO	88	NO
Civic Center Pool - Community Water Safety	NO	NO	12	NO
Civic Center Pool - Apple Valley WAVE	32	51	53	242
Civic Center Pool - CPR Challenge	NO	NO	16	20
Civic Center Pool - Special Events	NO	175	250	203
TOTAL	4529	4474	19,206	22,843



The Apple Valley WAVE recently became a competitive swim team lead by a USA Swim Coach. The team promotes strong kids, team spirit and healthy competition. Swimmers also have the opportunity to compete in swim competitions year-round.



nap - Figures not applicable

min - Minimum participation not met

RECREATION DIVISION JUNE 2009 Page 7

SPECIAL EVENTS PARTICIPATION/ PROGRAM HIGHLIGHTS

Apple Valley 2dol





SPECIAL EVENTS	YEAR-TO-DATE		
# of Participants	07/08	08/09	
Firecracker Run	146	183	
Mud Fest	380	235	
Sweet Summer Night	NO	480	
Fall Festival Run (Round Up Run)	70	85	
Horsemen's Center Campfire Programs	35	25	
Haunted House	461	350	
Kiddie Carnival	500	300	
Turkey Run	82	105	
Apple Valley's Most Talented Kid	156	142	
Rent-a-Santa	33	23	
Community Christmas Caroling	248	NO	
Santa in the Park	NO	105	
Swing the Town	NO	407	
Youth Track Meet	318	302	
Bunny Run	168	221	
Eggstravaganza	1,000	2,300	
Apple Valley Idol	300	330	
TOTAL	3897	5593	

HIGHLIGHTS

The 7th Annual Apple Valley Idol was held at the Civic Center Park Amphitheater this year and featured 30 performers ages 8 - 18. An audience of 330 enjoyed the show and awards were presented to the top three performers in each age category. The top winners were invited to perform at the 4th of July Freedom Festival.

nap - Figures not applicable

min - Minimum participation not met



VISION 2020 PROGRAM UPDATE

WORKPLAN - Increase Recreational Opportunities for Youth and Adults

- **SENIORS** Currently recruiting instructors for senior-oriented programs. Current senior programs being offered include Water Aerobics, Tai-Chi, Yoga, Pilates and Tap Dancing.
- ADULTS Continuing to be responsive to the recreational sports needs of adults. Adult Softball
 and Basketball leagues continue to be offered. Additional programs being offered during 2009
 include the High Desert's only 7-on-7 Soccer League and Adult Kickball now in its second season.
- **TEENS** The new Apple Valley Teen Center (collaboration between the Community Police Activities League and the Recreation Department) continues to offer a variety of activities for teens. Teen swim lessons will be offered Summer 2009. Other new programs for teens include Driver's Education, Teen Nights and Teen Zone.
- **YOUTH** The After School Activities Program continues to operate with approximately 137 participants per week. Interpretive camps will be offered during Summer 2009 with some filling to capacity. Additional innovative youth programs and classes continue to increase.
- PRESCHOOL Pee Wee classes and sports continue to fill to capacity. Additional sessions are being offered for some programs that fill to capacity. New classes being offered include Kindermusik and Rainbow Connection (preschool art class).
- **DEVELOPMENTALLY CHALLENGED** Special Apples participation continues to increase and a diverse schedule is being offered.
- **FAMILIES** The 3rd Annual Easter Eggstravaganza was held in April 2009 with approximately 2,300 people attending.
- **EQUESTRIAN** Networking with local equestrian groups to expand Horsemen's Center campfires, horseshows, trail rides and equestrian camping.

	2 61
V) IN I	

Volunteens	at Apple	Valley Idol	
------------	----------	--------------------	--

	# of Volunteers		# of Volunteers		# of Hours	
	MONTHLY		YEAR-TO-DATE		YEAR-TO-DATE	
	07/08	08/09	07/08	08/09	07/08	08/09
Volunteens/Volunteers	19	15	173	243	1113	1669
Coaches	28	28	110	114	1660	1283
TOTAL	47	43	283	357	2773	2952

nap - Figures not applicable

min - Minimum participation not met