

Inside this issue:

Park and Facility I
Maintenance

Park and Facility **2-3** Usage

Youth and Adult 4
Sports

Programs and 5 Classes

Aquatics 6

Special Events

7

Volunteers 8

Vision 2020 **8**

Upcoming Events

- Apple Valley's Most Talented Kid
 December 3
- Winter Wonderland
 December 4
- Santa in the Park
 December 8 & 15

Monthly Report of Services & Activities Park and Recreation Department

PARKS and FACILITIES DIVISIONS

OCTOBER 2010

PARK AND FACILITY MAINTENANCE

Total Park Acreage Maintained: 198 acres

Total Facility Square Footage Maintained: 153,267 sq. ft.

	MONTHLY		YEAR-T	O-DATE		
	09/10 10/11 09/10			10/11		
# TREES PLANTED	22	0	22	0		
# TREES REMOVED	17	0	18	ı		
# TREES TRIMMED	10	20	10	35		
SERVICE REQUESTS COMPLETED	6	7	20	28		
VANDALISM ACTS REPAIRED	2	ı	9	4		
GRAFFITI ACTS REPAIRED	2	2	9	19		

	MON	THLY	YEAR-T	YEAR-TO-DATE		
**NON PAID LABOR SOURCES	09/10	10/11	09/10	10/11		
WEEKEND WORKERS	608	296	2608	1176		
WEEKDAY WORKERS	1112	544	3672	3008		
VOLUNTEER WORKERS	521	62	607	755		
OTHER	379	ı	856	539		
TOTAL NON PAID LABOR HOURS:	2620	903	7743	5478		

PARK AND FACILITY PROJECTS COMPLETED

- Prepped the Mini-Gym for the Haunted House.
- Installed a new ADA compliant drinking fountain at Corwin Park and constructed a retaining wall for the new picnic shelter.



Haunted House set up



PARK AND FACILITY USAGE



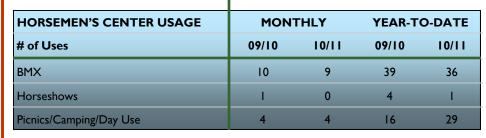
Total Golf Rounds Played	2538	24/8	9638	10,665
CIVIC CENTER PARK USAGE	MON	THLY	YEAR-T	O-DATE
# of Uses	09/10	10/11	09/10	10/11
Aquatic Center	105	55	640	555
Amphitheatra	0	- 1	7	10

PICNIC AREA USAGE - SCHEDULED		MONTHLY		YEAR-TO-DATE		
	# of Uses	09/10	10/11	09/10	10/11	
Corwin Park		4	13	15	27	
James Woody Park		0	0	4	5	
Mendel Park		0	2	3	5	
Sycamore Rocks Park		1	0	1	0	
Thunderbird Park		0	0	0	1	
Virginia Park		2	0	5	1	

PARK/FIELD USAGE	MON.	THLY	YEAR-TO-DATE	
(Typical Use = I Hour) # of Uses	09/10	10/11	09/10	10/11
Lenny Brewster Sports Center	260	213	853	712
Corwin Park	49	53	141	164
James Woody Park 9 fields	301	252	758	637
Lions Park	28	35	78	117
Mendel Park	27	13	75	54
Mountain Vista Park	0	0	0	0
Norm Schmidt Park	- 1	22	2	68
Sycamore Rocks Park	- 1	47	2	145
Thunderbird Park	44	47	100	144
Virginia Park	39	26	113	69
Yucca Loma Park	22	21	65	66



PARK AND FACILITY USAGE





Conference Center

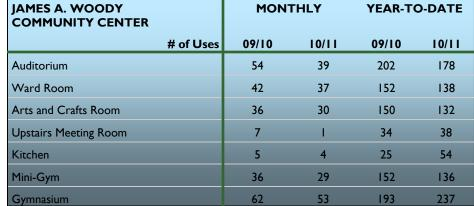
TOWN HALL	MON	MONTHLY		YEAR-TO-DATE	
# of Uses	09/10	10/11	09/10	10/11	
Recreation Center - Room # I	26	21	87	84	
Recreation Center - Room # 2	21	19	82	79	
Recreation Center - Room # 3	33	34	135	145	
Recreation Center - Room # 4	33	34	135	145	
Recreation Center - Room # 5	3	1	5	7	
Full Conference Center	nap	2	nap	4	
Conference Center - North Room	nap	I	nap	I	
Conference Center - South Room	nap	2	nap	3	
Development Services Conf Room 1	nap	8	nap	10	



Town Hall Recreation Center



James Woody Community Center

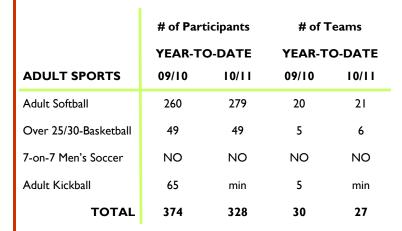




Apple Valley Country Club

nap - Figures not applicable







	# of Participants		# of Teams	
	YEAR-T	O-DATE	YEAR-TO-DATE	
PEE WEE SPORTS	09/10	10/11	09/10	10/11
Pee Wee Basketball - Summer/Winter	NO*	NO*	NO*	NO*
Adventures in Pee Wee Sports	47	42	nap	nap
Pee Wee Soccer	75	89	10	10
Pee Wee T-Ball	NO	NO	NO	NO
TOTAL	122	131	10	10



YOUTH SPORTS

Youth Basketball - Summer/Winter

Hot Shots Basketball - Summer/Winter

Sports Camps

Youth 3-on-3 Soccer Tournament

TOTAL

# of Part	of Participants		eams
YEAR-TO	D-DATE	YEAR-TO-DATE	
09/10	10/11	09/10	10/11
NO*	NO*	NO*	NO*
NO*	NO*	NO*	NO*
min	9	nap	nap
42	108	11	27
42	117	11	27



nap - Figures not applicable

min - Minimum participation not met

NO - Not offered

*Program/League started in the month of June and continued to be offered through July. Attendance figures were included in the June report.

OCTOBER 2010 Page 5

PROGRAMS AND CLASSES PARTICIPATION

PROGRAMS/CLASSES	MONTHLY		YEAR-TO-DATE	
# of Participants	09/10	10/11	09/10	10/11
Adult Programs/Classes	119	108	507	449
Youth Programs/Classes	187	167	742	641
Day Camp	51	NO	235	237
CAVE	24	NO	100	108
Open Gym	166	260	1432	1315
Interpretive Camps	NO	NO	74	11
Therapeutic Recreation	40	29	105	72
Swing the Town	36	NO	195	33
Active Adults	NO	5	NO	41
TOTAL	623	569	3390	2907





AAE - Corwin Campus

AAE - Thunderbird Campus

Rio Vista Elementary School*

Sitting Bull Academy (K-4)*

Sitting Bull Academy (5-8)*

Vanguard Preparatory*

Desert Knolls Elementary School*

RECREATION DIVISION



MONTHLY

10/11

48

39

36

86

106

58

121

494

09/10

46

38

35

NO

103

45

107

374

TOTAL



146

348

1198

158

323

1295

AFTER SCHOOL ACTIVITIES PROGRAM

(Program is offered during AAE & AV School District School Year and is based on weekly enrollment)

^{*}AVUSD school schedule changed this year. School started on August 23, 2010.

OCTOBER 2010 Page 6

RECREATION DIVISION



AQUATICS	MONTHLY		YEAR-TO-DATE	
# of Participants	09/10	10/11	09/10	10/11
Open Rec Swim	NO	NO	6695	7433
Morning Lap Swim	514	387	2332	2705
Evening Lap Swim	146	28	1239	538
Swim Lessons	NO	NO	811	976
Water Aerobics	72	80	475	519
Open Water Diver Course	NO	NO	4	5
Kayak Kraz	NO	NO	2	NO
Apple Valley WAVE	38	77	198	335
Special Events	NO	NO	51	NO
Drop-In Scuba	NO	NO	NO	8
TOTAL	770	572	11,807	12,519



RECREATION DIVISION OCTOBER 2010 Page 7

SPECIAL EVENTS PARTICIPATION/ PROGRAM HIGHLIGHTS









SPECIAL EVENTS	YEAR-TO-DATE		
# of Participants	09/10	10/11	
Firecracker Run	208	188	
Movie Night in the Park	NO	325	
Mud Fest	275	190	
Horsemen's Center Campfire Programs	44	NO	
Fall Festival Run	68	NO	
Reverse Triathlon	NO	321	
Haunted House	374	380	
Kiddie Carnival	600	500	
TOTAL	1569	1904	

HIGHLIGHTS

The Haunted House was offered on October 29 and 30 with approximately 380 visitors and approximately 36 volunteers.

The Kiddie Carnival had approximately 500 participants enjoying a costume contest, pumpkin decorating and carnival fun.

nap - Figures not applicable

min - Minimum participation not met

NO - Not offered



VISION 2020



Goal #5 - Ample Parkland and Diverse Recreational Opportunities

Objective - Expand and enhance the Town's network of parkland and recreational opportunities.

Strategies

- Expand youth, senior and equestrian recreation programs.
- Identify secure funding sources.
- Develop partnerships.
- Develop Apple Valley Country Club as a self-sustaining facility.
- Update the Town's Park and Recreation Master Plan.

	# of Vol	unteers	inteers # of Volunteers		# of Hours		
	MONTHLY		YEAR-T	YEAR-TO-DATE		YEAR-TO-DATE	
	09/10	10/11	09/10	10/11	09/10	10/11	
Volunteens/Volunteers	59	59	124	120	667	1119	
Coaches	10	10	72	76	263	334	
TOTAL	69	69	196	196	930	1453	

*08/09 figures have been corrected.



Teen Zone members at the Kiddie Carnival



nap - Figures not applicable

min - Minimum participation not met

NO - Not offered